SMALL HOMES THAT LIVE LARGE

2012 HOUSE REVIEW THEMES

MARCH High-Density Housing

APRIL Kitchen Design Ideas

MAY Outdoor Living Concepts JULY Single-Family Detached

Housing

AUGUST Anatomy of a

Best-Selling Plan

SEPTEMBER Maximizing Curb Appeal on a Budget

OCTOBER Green Homes

NOVEMBER Master Suite Designs

DECEMBER Infill Housing

Bigger isn't necessarily better in today's housing market. With that in mind, Professional Builder's House Review design team presents five small homes that pack a punch when it comes to amenities and livability.

By Larry W. Garnett, FAIBD, House Review Lead Designer

to be really small. Rather, the challenge is in finding ways to downical homes, but we must still create

emotionally appealing and functional. Instead of trying to build small, inexpensive houses, we must strive to build efficient, exciting homes.

array of homes that feature compact exercise spaces, home offices, and multifunctional automobile storage. From narrow-lot solutions to compact homes with detached garages, each of these designs features spaces that "live large."

Read past House Review reports at www.

home that "lives large" doesn't necessarily have

size spaces while at the same time making every square foot count. Many of our clients may certainly be attracted to smaller and more econom-

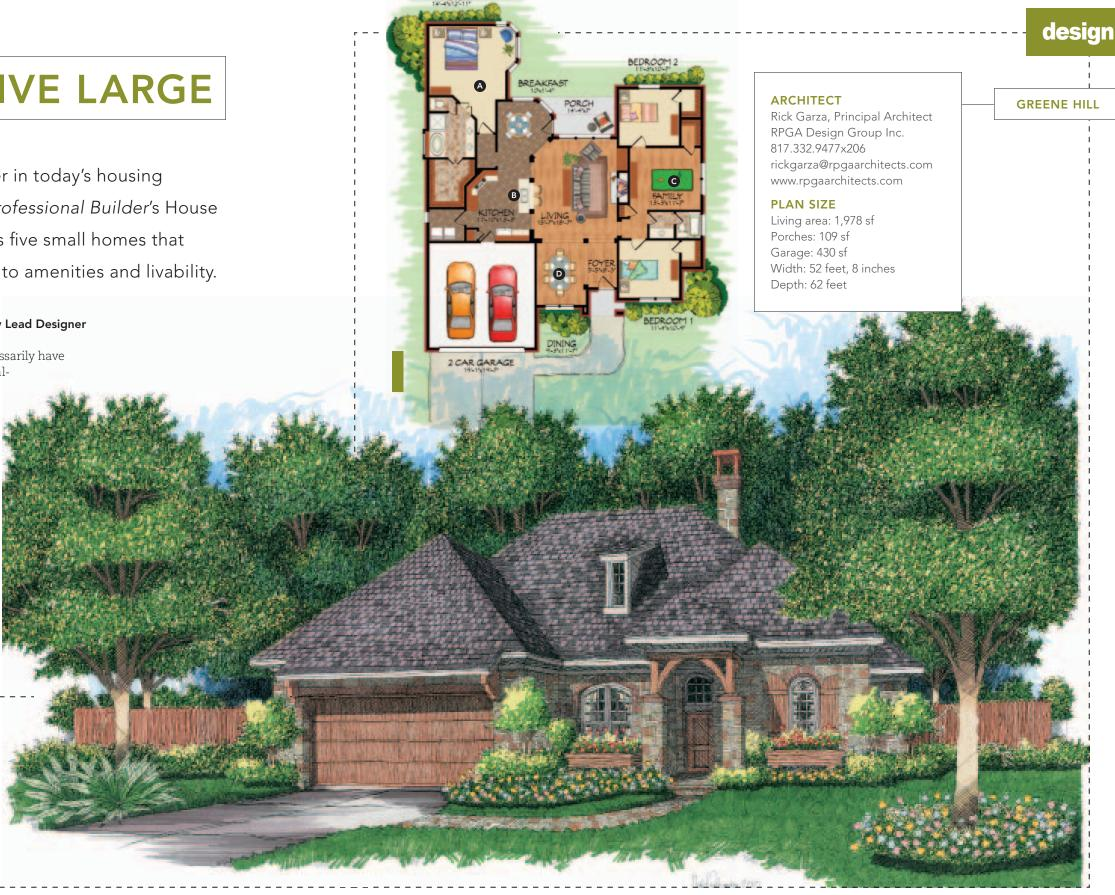
unique design elements that are both

With this in mind, our design team offers an

HousingZone.com/HouseReview.

At just under 2,000 square feet, the Greene Hill lives like a much larger home with amenities to please everyone. The stone façade, along with the bonus game area, sets this plan apart from the typical starter home.

- A Large master bedroom with a sitting area looking out toward the backyard
- B Kitchen island with pass-through and eating area
- © Bonus family and game room could also become a fourth bedroom
- Formal dining room can be closed off to create a home office or study



Professional Builder February 2012 www.HousingZone.com/PB Professional Builder 41

HOUSE REVIEW

LWG-1537-CP

DESIGNER

Larry W. Garnett, FAIBD 254.897.3518

larrygarnett@larrygarnettdesigns.com www.smartlivinghomedesigns.com

PLAN SIZE

First floor: 897 sf Second floor: 640 sf Total living area: 1,537 sf

Width: 26 feet Depth: 61 feet

Overall width (with garage and

carport): 54 feet

MASTER BEDROOM
13'-4" x 11'-4"

CARPORT
and
OUTDOOR
LIVING
PORCH
15' x 7'-8"

KITCHEN
10' x 12'

ere is a four-bedroom home for a growing young family at just over 1,500 square feet. The compact design features a functional front porch, along with a garage and carport that double as outdoor entertainment and living space. Although ideal for a narrow lot with a garage located toward the rear alley, we created this layout for an existing development where the typical 55-foot-wide, front-load garage product was not successful in the current market.

- A Secluded master bedroom with large walk-in closet
- B Spacious bath area strategically located to double as the downstairs powder room. Note the pocket door at the hall entrance to ensure privacy
- **©** Front porch is large enough to be functional while also creating an inviting entry
- Efficient kitchen layout opens to dining and family area while still being secluded from front entry
- **E** The multifunctional carport can expand the porch area to create an expansive outdoor entertainment space
- An oversized garage, along with an outdoor closet, offers valuable storage space often lacking in smaller homes
- **6** Four bedrooms with an option to utilize one of the rooms as a game area



design

CUMBERLAND III

ARCHITECT

Dominick Tringali Architects jamieq@dtarchitects.com 248.335.8888 www.dtarchitects.com/probuilder

PLAN SIZE

Living area: 2,500 sf (can be increased to 2,800 with options)


Width: 36 feet Depth: 52 feet

he design concept for the Cumberland III was to create a smaller home with a big floor plan. The first floor emphasizes family interaction, convenient flexibility, and outdoor living. On the second floor, the bedrooms are spacious for a home of this size, and the deluxe master bedroom serves as a

luxurious getaway space for the homeowners.

- A Large mudroom and pantry area
- Command center located off the kitchen
- **©** Optional outdoor lanai with outdoor fireplace
- Large family/dining/ kitchen area with optional fireplace
- © Outdoor courtyard accessible from family room and main foyer
- **1** Two-car garage
- **G** Second floor laundry room
- Deluxe master suite with large master bathroom and walk-in closet
- Two-way fireplace, visible from master bedroom and bathroom







LIVING LARGE

ARCHITECT

Donald F. Evans, AIA
The Evans Group
devans@theevansgroup.com
407.650.8770
www.theevansgroup.com

PLAN SIZE

Total size: 1,972 sf

Rooms: Three bedroom, den,

two bathrooms Width: 40 feet

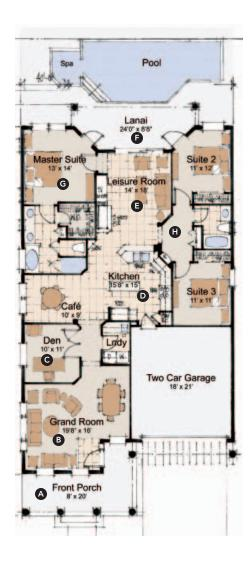
Depth: 65 feet, 4 inches



n today's market, the 40-footwide, under-2,000-square-foot plan is a mainstay and perfect for the single family. The front

porch is pulled into the front setback, as allowed by most municipalities, and the garage door is set back from the front plane of the elevation with an added trellis, creating a front elevation with character no matter the architectural style. The floor plan is right-sized with no wasted space or hallways, but it lives much larger than its actual size.

- ▲ Large, 8 x 20-foot front porch with room for rockers creates a street-friendly face for the home
- B Grand room offers plenty of space for entertaining family and friends with light on two sides, creating a bright, warm interior space
- Den/Internet room is conveniently located close to the kitchen, laundry room, and front door
- Gourmet kitchen with large island is perfect for prep work and buffet-style dinners and is in close proximity to the café and formal dining room. Direct access from the garage for easy unloading of groceries
- Leisure room is large enough for a family with a built-in, 70-inch television, two-sided fireplace, and a large wall of glass overlooking the backyard environment
- © Covered lanai overlooking the pool and spa with direct access from the master suite, leisure room, and second suite
- A true split plan with the master retreat separated from the secondary suites, creating a safe haven for mom and dad, complete with a dual vanity, large garden tub, large walk-in shower, linen closet, separated water closet, and walk-in closet
- Private secondary suite on the side of the home with two secondary suites, each with a closet and a shared bath perfect for a family



THE ANDREW

ARCHITECT

Todd Hallett, AIA, CAPS TK Design and Architecture thallett@tkhomedesign.com 517.548.7274 www.tkhomedesign.com

PLAN SIZE

House

Living area: 2,200 sf Porches: 410 sf Width: 34 feet (55 feet with garage) Depth: 60 feet

(74 feet with garage)

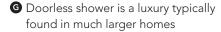
Garage

Area: 504 sf Width: 21 feet Depth: 24 feet



n order to make homes live larger than they are, they should have long site lines, connectivity between rooms, and minimal hallways. They should also have amenities that buyers are used to seeing in much larger homes. This 2,200-square-foot home surprises buyers with a space for a treadmill or cross trainer, a doorless shower, third-floor bonus space, and laundry access from the owner's suite. This home helps buyers expose their inner rock star by living large, but does so within their budget.

- A Strong connection between kitchen and family area. This allows for a singleroom approach to dining, cooking, and relaxing — perfect for entertaining
- B Open stairway adds transparency to the home and allows the entire space to be read from entrance
- © Unique kitchen design with a rotated island rarely found in smaller homes helps the plan live larger
- O Volume ceiling in the family room creates drama and helps the space grow
 - © Optional treadmill in closet space creates a home-gym feeling in a modest space
 - Access to the laundry from the master closet helps to eliminate hall space and provides a soughtafter convenience



- H Pocket office for bill payment alleviates the need for a large formal study
- Master suite feels generous for the square footage
- Overed rear porch brings the outside in and provides an inexpensive outdoor room
- Stairway leads to an optional bonus room, taking advantage of attic space
- Hall space is limited to provide the square footage to the functional rooms
- M Loft creates an upper family living space



